
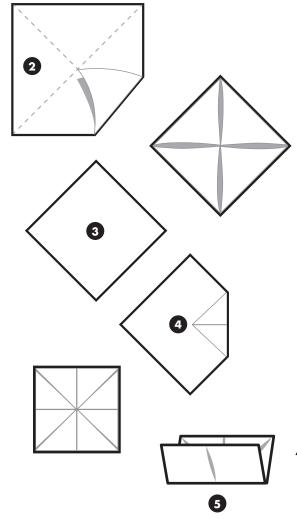


## WHAT DOES YOUR TOMMOROW HOLD?

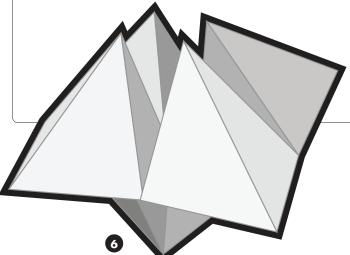
Follow the instructions below to make your own future teller game.





#### INSTRUCTIONS

- 1 Cut out the square and flip it over.
- 2 With the blank side up, fold each of the corners into the center as shown
- 3 Flip the new folded square over
- 4 Fold the corners into the center once again.
- 5 Fold the paper in half and insert your fingers into the flaps and open them up.
- 6 Pick a number to see what your future holds.





## WHAT DOES YOUR TOMMOROW HOLD?

Learn how to use your newly constructed future teller.

#### HOW TO PLAY

- Have someone pick a character.
- 2 Spell out the name of the character while alternately pinching and opening the teller for each letter, leaving the teller open so that the numbers are visible.
- **3** Have the person select a number.
- 4 Pinch and open the teller the number of times to match the number chosen by the person, again stopping with the future teller open.
- 5 The person select another number, then fold back the paper to reveal the letter beneath that number.
- **6** The fortunes below correspond to the selected letter. For added fun, write your own fortunes to go with each letter.

#### YOUR FORTUNES

- A Your future looks bright.
- **B** Prepare for an unexpected journey.
- C Things are not what they appear.
- Dance like a robot.
- F Your next flight will be exciting.
- Have faith in your abilities.
- **G** If it's important to you, you will find a way.
- H You could invent something great.

### CREATE YOUR OWN

- **A** \_\_\_\_\_
- **B** \_\_\_\_\_
- **G**\_\_\_\_\_
- **D**\_\_\_\_\_
- € \_\_\_\_
- **U**\_\_\_\_\_
- **(1)**

DISORPO MORROWLAND

REMEMBER THE FUTURE MAY 22



# WHAT DOES YOUR TOMMOROW HOLD?

**FUTURE TELLER GAME** 

